The 2nd Joint Korea-Japan Public Opinion Poll (2014) Comparative Data



The Genron NPO



East Asia Institute

In Cooperation with

Japan: Public Opinion Research Institute Corporation South Korea: Hankook Research Co. Ltd

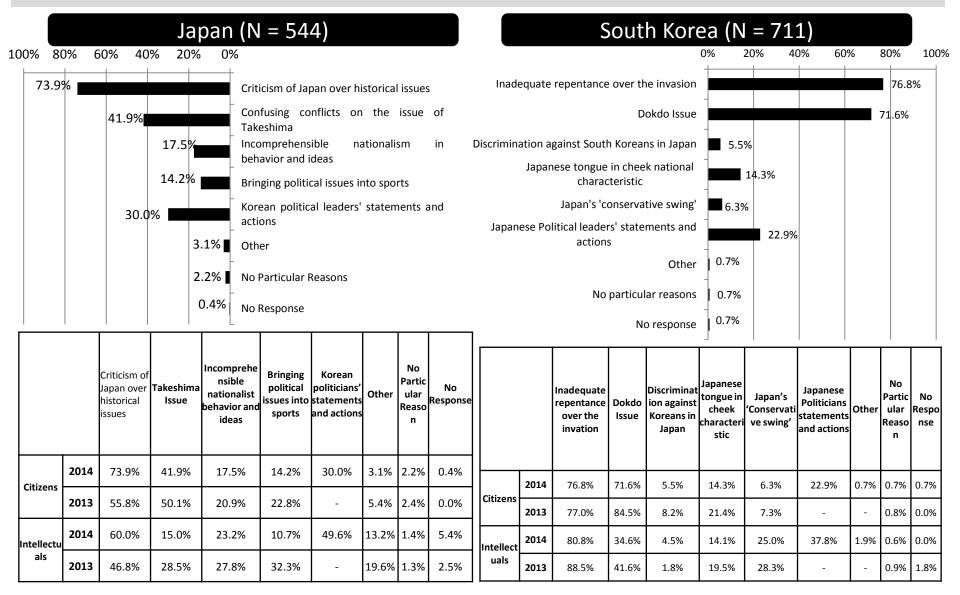
South Korea-Japan Mutual Public Perception Survey Outline

	Japanese Public Opinion Poll	South Korean Public Opinion Poll
Survey Location	Japan	South Korea
Survey Population	Adult men/women over the age of 18 (excluding high school students)	Male/Female over the age of 19
Respondent Selection Method	50 Locations throughout Japan. 20 Surveys per location. Survey allocated according to gender and age group ratio.	Divided to metropolitan areas by 16 administrative districts. Survey allocated proportionally according to area population. Respondents determined by area's gender and age group ratio.
Survey Method	Door-to-door home visit method	Face-to-face interviewing
Survey Date	May 31, 2014 – June 22, 2014	June 10, 2014 – June 26, 2014
Valid Responses	1000	1004
Respondents'	Male 48.2%、Female 51.8%	Male 49.2%、Female 50.8%
Characteristics	Elementary/Middle School : 12.4% High School Certificate : 48.4% junior college/technical college certificate : 19.3% Bachelor's Degree : 17.3% Master's Degree or higher : 1.2% Other : 0.4% No Response : 1.0%	Less than elementary school certificate : 8.9% Middle School Certificate: 7.3% High School Certificate : 34.4% University/college student (currently studying or quit school) : 15.2% Bachelor's Degree : 31.8% Master's Degree or Higher : 2.5%
	20 years or less : 2.2% 20 ~ 29 Years : 12.9% 30 ~ 39 Years : 15.5% 40 ~ 49 Years : 16.8% 50 ~ 59 Years : 14.4% 60 years or more : 38.2%	19 ~ 29 Years : 17.9% 30 ~ 39 Years : 19.5% 40 ~ 49 Years : 21.8% 50 ~ 59 Years : 19.5% 60 years or more : 21.2%
Among Genron NP related society mem between beginning- National civil servan Media affiliate 10.09	als Survey] Sample Size = 633 O's database of 2000 registered intellectuals and politics bers, 633 responded to the questionnaire sent via email mid June. The respondents were 84.8% male, 13.9% female; t 2.8%, Local civil servant 8.2%, Company executive 33.6%, 6, Teacher • Researcher 11.4% NPO • NGO affiliate 10.7%, lancer 3.6%, Other 17.7%,	[South Korean Intellectuals Survey] Sample Size = 424 Among 5009 EAI affiliated intellectuals, 424 responded to the questionnaire sent via email. The respondents were 79.2% men, 18.2% women; Politician/Government official 1.7%, Professor 30.0%, Researcher 13.4%, Company executive 6.1%, Civil servant (including employees of public institutions) 8.0%, Journalist 6.1%, NPO • NGO affiliate 2.1%, Professional 7.1%, Master's Student 6.4%, Other 6.4%,

The percentage decimals were rounded to the nearest tenth, thus the total may not add up to 100%

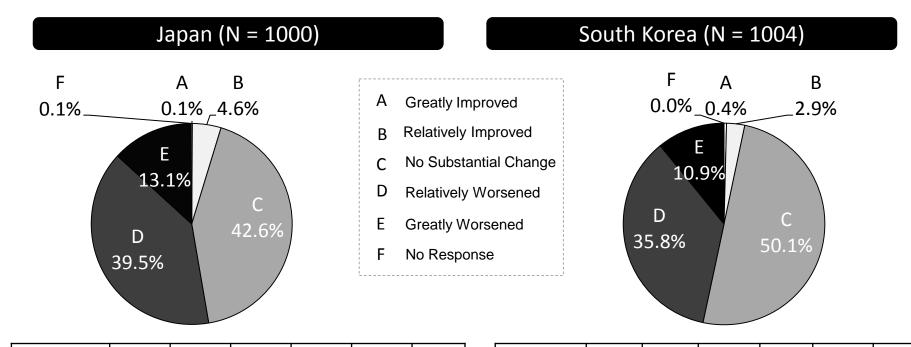
Reasons for Having a Negative Impression

Q 5 -b. (Respondents who answered C/D in Q5) Please select two reasons why you have a negative impression of Japan .



Changes in Impression over the past year

Q6. Has your impression of Japan improved or worsened over the past year?

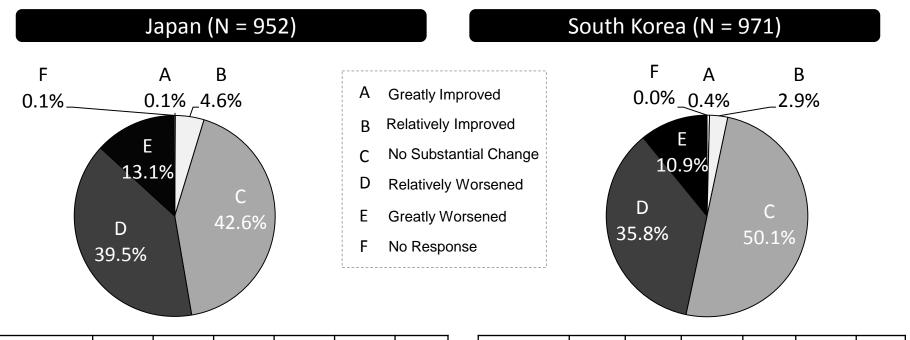


		Greatly Improved	Relatively Improved	No Substantial Change	Relatively Worsened	Greatly Worsened	No Response
Citizens	2014	0.1%	4.6%	42.6%	39.5%	13.1%	0.1%
Citizens	2013	2.0%	5.4%	52.9%	31.5%	8.1%	0.1%
Intellectuals	2014	0.9%	2.5%	44.7%	36.0%	14.8%	0.9%
	2013	1.9%	5.7%	56.2%	25.2%	6.3%	4.7%

		Greatly Improved	Relatively Improved	Substantial	Relatively Worsened	Greatly Worsened	No Response
Citizens	2014	0.4%	2.9%	50.1%	35.8%	10.9%	0.0%
Citizens	2013	0.5%	3.1%	49.7%	38.1%	8.6%	0.0%
Intellectuals	2014	0.9%	3.5%	36.1%	47.6%	10.1%	1.7%
Intellectuals	2013	0.8%	3.3%	58.0%	31.8%	5.6%	0.5%

Recognition of Stagnant Negative Impression of Japan

Q6-a. (Respondents who answered C/D in Q6) How would you assess your unchanged or worsened negative impression? [Multiple answers]

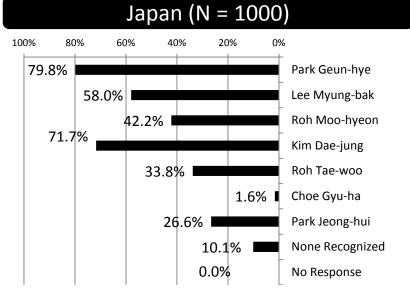


		Greatly Improved	Relatively Improved	No Substantial Change	Relatively Worsened	Greatly Worsened	No Response
Citizens	2014	0.1%	4.6%	42.6%	39.5%	13.1%	0.1%
Citizens	2013	2.0%	5.4%	52.9%	31.5%	8.1%	0.1%
Intellectuals	2014	0.9%	2.5%	44.7%	36.0%	14.8%	0.9%
menectuals	2013	1.9%	5.7%	56.2%	25.2%	6.3%	4.7%

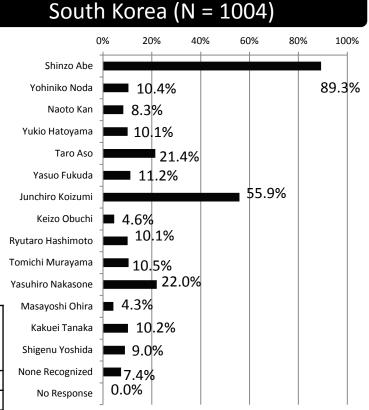
		Greatly Improved	Relatively Improved	Substantial	Relatively Worsened		No Response
Citizens	2014	0.4%	2.9%	50.1%	35.8%	10.9%	0.0%
Citizens	2013	0.5%	3.1%	49.7%	38.1%	8.6%	0.0%
Intellectuals	2014	0.9%	3.5%	36.1%	47.6%	10.1%	1.7%
Intellectuals	2013	0.8%	3.3%	58.0%	31.8%	5.6%	0.5%

Name Recognition of Politicians in One Another's Countries

Q9. Please select all the names of Japanese politicians you recognize [Multiple Answers]



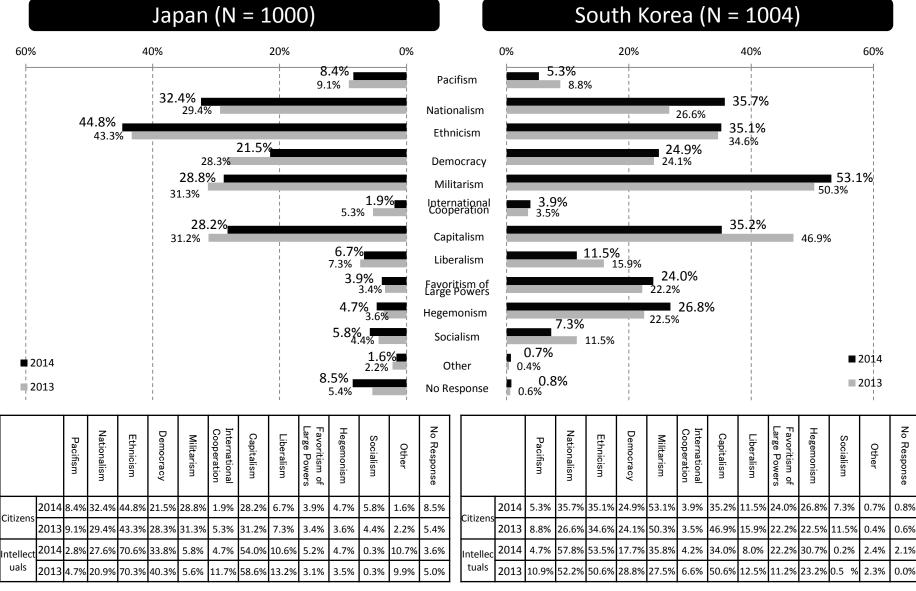
		Park Geun- hye	Lee Myung- bak	Roh Moo- hyeon	Kim Dae- jung	Roh Tae- woo	Choe Gyu-ha	Park Jeong-hui	None	No Response
Citizens	2014	79.8%	58.0%	42.2%	71.7%	33.8%	1.6%	26.6%	10.1%	0.0%
Citizens	2013	51.9%	65.5%	49.9%	75.7%	36.4%	1.9%	30.3%	12.0%	0.0%
Intellectuals	2014	97.2%	95.7%	93.2%	96.4%	89.9%	22.7%	85.0%	0.3%	0.9%



		Shinzo Abe	Yohiniko Noda	Naoto Kan	Yukio Hatoyama	Taro Aso	Yasuo Fukuda	Junchiro Koizumi	Keizo Obuchi	Ryutaro Hashimoto	Tomichi Murayama		Masayoshi Ohira			None Recognized	No Response
Citizens	2014	89.3%	10.4%	8.3%	10.1%	21.4%	11.2%	55.9%	4.6%	10.1%	10.5%	22.0%	4.3%	10.2%	9.0%	7.4%	0.0%
Ciuzens	2013	66.2%	9.3%	8.6%	10.2%	13.8%	8.8%	43.7%	5.0%	7.6%	3.9%	14.7%	2.3%	6.0%	4.7%	22.3%	0.2%

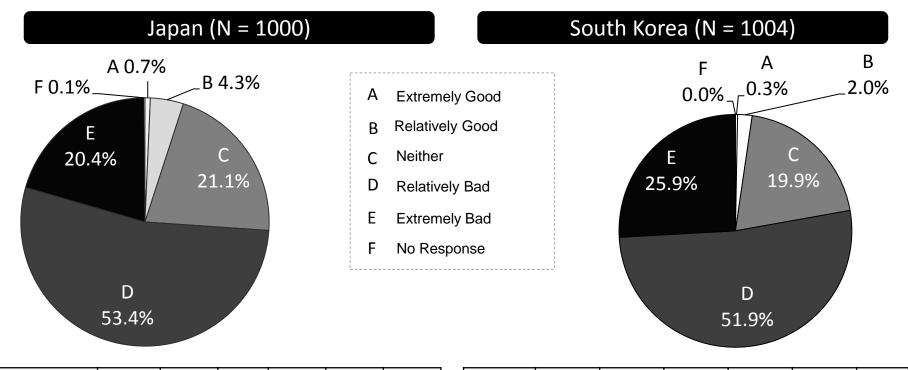
South Korea-Japan's Socio-Political Systems

Q10. What is your perception of Japan's current socio-political system? Please select all that apply. [Max. 3 Answers]



Current South Korea-Japan Relations

Q12. How do you view the current South Korea-Japan bilateral relations? [Multiple answers]

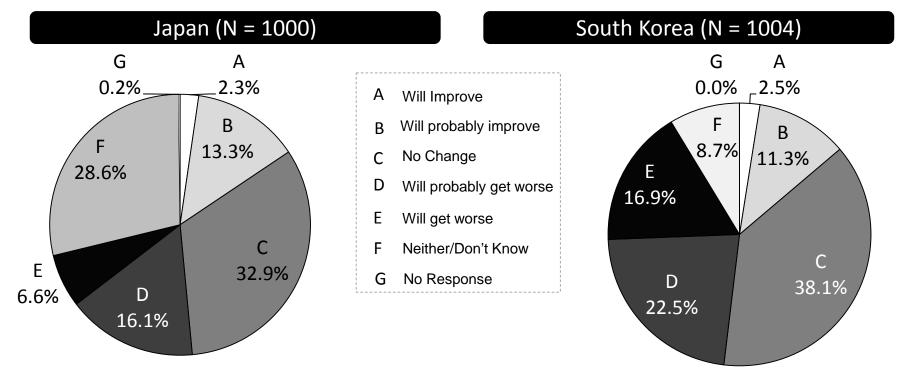


		Extremely Good	Relatively Good	Neither	Relatively Bad	Extremely Bad	No Response
Citizens	2014	0.7%	4.3%	21.1%	53.4%	20.4%	0.1%
Citizens	2013	0.5%	10.8%	33.6%	46.8%	8.3%	0.0%
Intellectuals	2014	0.8%	0.9%	7.7%	48.7%	40.4%	1.4%
Intellectuals	2013	0.3%	14.1%	30.4%	42.8%	7.3%	5.0%

		Extremely Good	Relatively Good	Neither	Relatively Bad	Extremely Bad	No Response
Citizense	2014	0.3%	2.0%	19.9%	51.9%	25.9%	0.0%
Citizens	2013	0.1%	3.3%	29.2%	52.2%	15.2%	0.0%
Intellectu	2014	0.0%	1.2%	9.4%	39.2%	48.3%	1.9%
als	2013	0.3%	3.3%	34.1%	48.1%	13.7%	0.5%

Future South Korea-Japan Relations

Q14. How do you project the future of South Korea-Japan bilateral relations? [Single Answer]

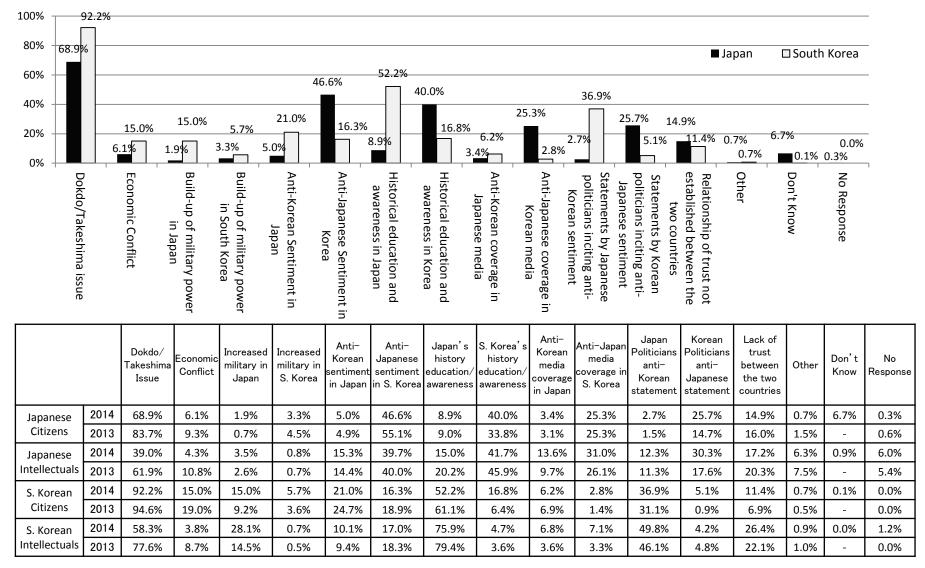


		Will Improve	Will Probably Improve	No Change	Will Probably Get Worse	Will Get Worse	Don't Know	No Response
Citizens	2014	2.3%	13.3%	32.9%	16.1%	6.6%	28.6%	0.2%
Citizens	2013	6.0%	17.1%	34.6%	12.7%	5.5%	24.1%	0.0%
Intellectuals	2014	6.0%	25.4%	31.4%	15.0%	8.5%	12.3%	1.3%
Intellectuals	2013	8.5%	33.9%	27.1%	11.7%	5.0%	8.0%	5.7%

		Will Improve	Will Probably Improve	No Change	Will Probably Get Worse	Will Get Worse	Don't Know	No Response
Citizens	2014	2.5%	11.3%	38.1%	22.5%	16.9%	8.7%	0.0%
Citizens	2013	2.0%	12.0%	59.5%	19.0%	7.6%	0.0%	0.0%
Intellectuals	2014	8.0%	29.2%	32.5%	11.6%	14.2%	3.1%	1.4%
menectuals	2013	5.9%	29.3%	43.3%	12.2%	6.6%	2.8%	0.0%

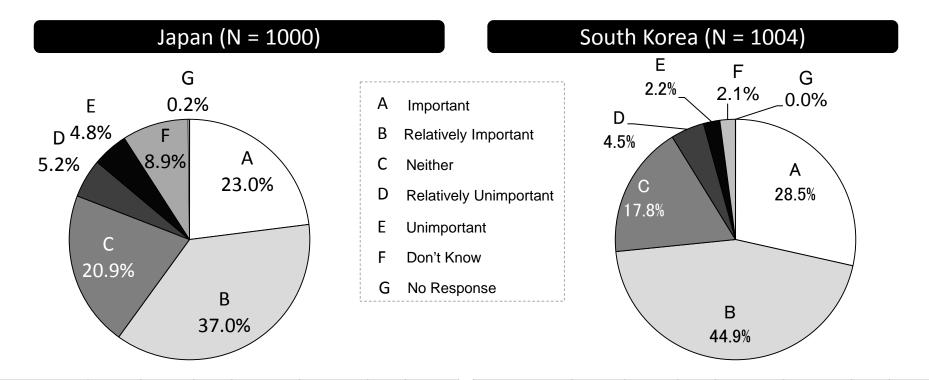
Hindrances in Improved South Korea-Japan Relations

Q15. Which factors do you consider the biggest hindrances on improving South Korea-Japan bilateral relations? [Maximum 3 Answer]



Importance of South Korea-Japan Relations

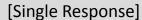
Q16. How important do you consider the South Korea-Japan relations for South Korea? [Single Answer]

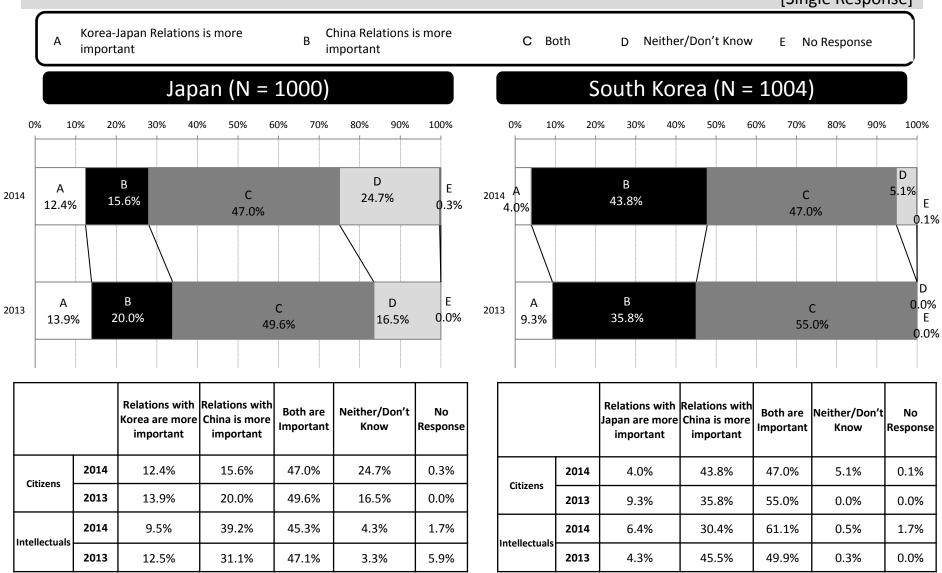


		Important	Relatively Important	Neither	Relatively Unimportant	Unimportant	Don't Know	No Response			Important	Relatively Important	Neither	Relatively Unimportant	Unimportant	Don't Know	No Response
Citizens	2014	23.0%	37.0%	20.9%	5.2%	4.8%	8.9%	0.2%	Citizono	2014	28.5%	44.9%	17.8%	4.5%	2.2%	2.1%	0.0%
Citizens	2013	36.8%	37.2%	10.8%	3.3%	3.8%	8.1%	0.0%	Citizens	2013	22.6%	51.0%	20.4%	4.9%	1.1%	0.0%	0.0%
latelle et cele	2014	51.7%	29.1%	5.5%	6.3%	5.5%	0.6%	1.3%	Intellectuals	2014	40.6%	46.7%	9.0%	1.7%	0.2%	0.0%	1.9%
Intellectuals 2013	58.6%	22.6%	5.9%	2.8%	4.0%	0.2%	5.9%	Intellectuals	2013	36.9%	53.4%	8.1%	0.8%	0.3%	0.3%	0.3%	

South Korea-Japan's Relations Compared to China's

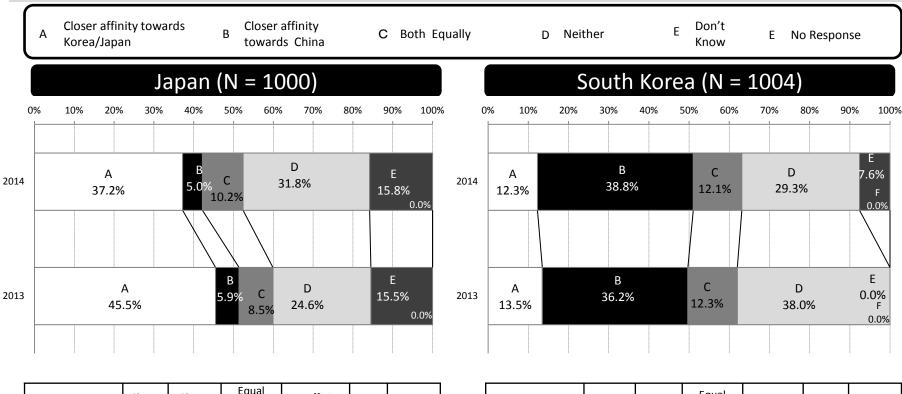
Q17. Which do you consider more important for Korea's future, Korea-Japan or Korea-China relations?





Affinity Towards Japan/South Korea and China

Q18. Which country do you feel a closer affinity towards, Japan or China? [Single Response]

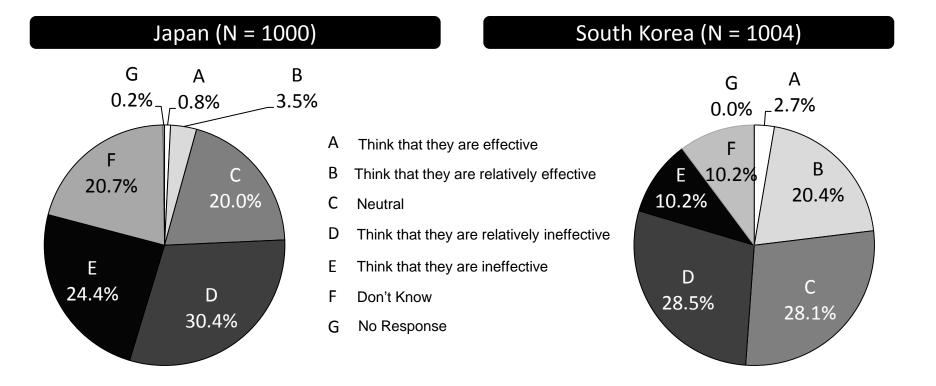


		Closer affinity towards Korea	Closer affinity towards China	Equal affinity towards both countries	No affinity towards neither country	Don't Know	No Response
Citizens	2014	37.2%	5.0%	10.2%	31.8%	15.8%	0.0%
Citizens	2013	45.5%	5.9%	8.5%	24.6%	15.5%	0.0%
Intellectuals	2014	38.1%	12.2%	16.9%	25.3%	6.3%	1.3%
Intellectuals	2013	40.9%	11.1%	18.6%	20.0%	3.3%	6.1%

		Closer affinity towards Japan	Closer affinity towards China	Equal affinity towards both countries	No affinity towards neither country	Don't Know	No Response
Citizens	2014	12.3%	38.8%	12.1%	29.3%	7.6%	0.0%
Citizens	2013	13.5%	36.2%	12.3%	38.0%	0.0%	0.0%
Intellectuals	2014						
Intellectuals	2013	27.0%	18.6%	23.7%	28.0%	2.5%	0.3%

Effects of Diplomacy between Korea and Japan

Q29. Do you consider current Japan-South Korea Diplomatic Relations as Functioning? [Single Answer]

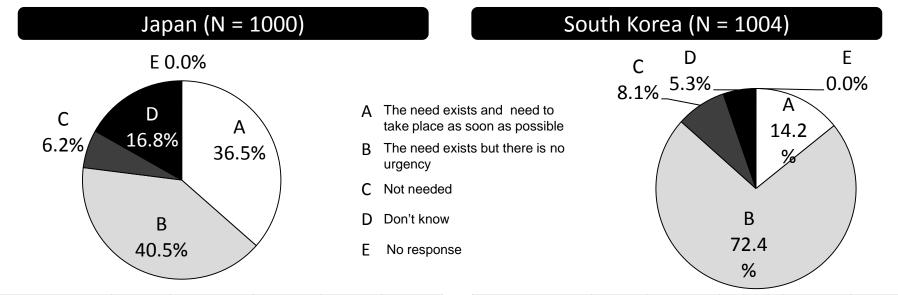


		Effective	Relatively Effective	Neutral	Relatively Ineffective	Ineffective	Don't Know	No Response
Citizens	2014	0.8%	3.5%	20.0%	30.4%	24.4%	20.7%	0.2%
Intellectuals	2014	0.8%	5.5%	16.6%	36.2%	38.9%	1.1%	0.9%

			Relatively Effective	Neutral	Relatively Ineffective	Ineffective	Don't Know	No Response
Citizens	2014	2.7%	20.4%	28.1%	28.5%	10.2%	10.2%	0.0%

Necessity of Korea-Japan Bilateral Talks

Q25. In the past year there has not been a Korea-Japan Summit. Do you think it is necessary to improve the current Korea-Japan Relations? [Single Answer]



			Necessary but not urgent	Not Needed	Don't Know	No Response
Citizens	2014	36.5%	40.5%	6.2%	16.8%	0.0%
Intellectuals	2014	53.4%	38.2%	6.6%	0.6%	1.1%

		Needed Necessary but ASAP not urgent		Not Needed	Don't Know	No Response
Citizens	2014	14.2%	72.4%	8.1%	5.3%	0.0%
Intellectuals	2014	21.0%	72.6%	3.8%	0.7%	1.9%

※Note (Japan N=1000, Korea N=1004)

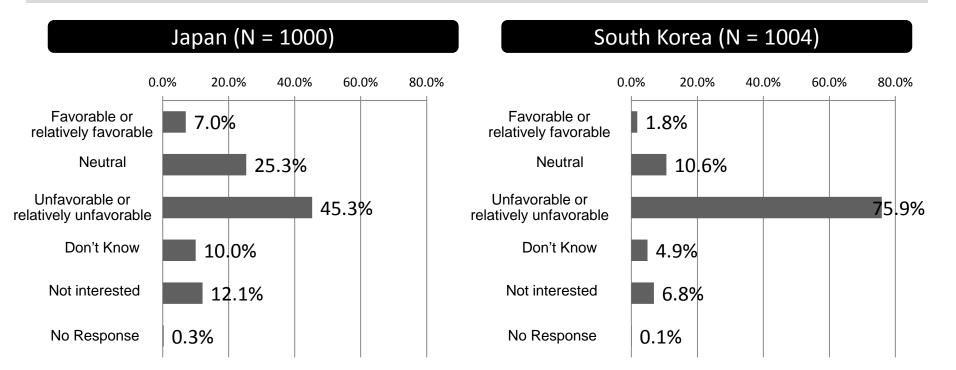
Q. Korea-Japan summits have been held to negotiate issues between Korea and Japan since 2004. But issues such as, the controversies surrounding Yasukuni Shrine in 2005 and South Korean President Lee Myung-bak's visit to Dokdo Island, have delayed the summit talks. Do you think there needs to be shuttle diplomacy based on Korea-Japan summits? [Single Answer]

		Needed ASAP	Necessary but not urgent	Not Needed	Don't Know	No Response
Citizens	2013	36.5%	40.5%	6.2%	16.8%	0.0%

		Needed ASAP	Necessary but not urgent	Not Needed	Don't Know	No Response
Citizens	2013	27.8%	57.1%	12.1%	3.1%	0.0%

Impression of One Another's Leaders

Q27. What is your impression of Japanese Prime Minister Abe and South Korean President Park? [Single Answer]



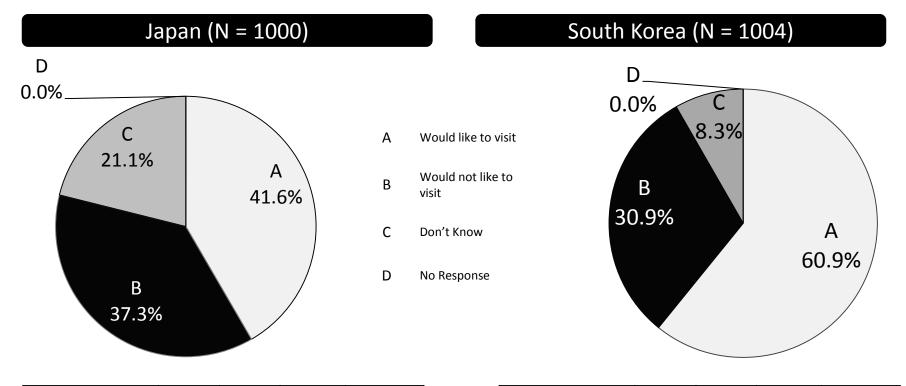
		Favorable	Relatively Favorable	Neutral	Relatively Unfavorable	Unfavorable	Don't Know	Not Interested	No Response
Citizens	2014	0.6%	6.4%	25.3%	29.3%	16.0%	10.0%	12.1%	0.3%
Intellectuals	2014	0.8%	9.3%	26.4%	31.1%	28.4%	1.3%	1.6%	1.1%

		Favorable	Relatively Favorable	Neutral	Relatively Unfavorable	Unfavorable	Don't Know	Not Interested	No Response
Citizens	2014	0.7%	1.1%	10.6%	35.9%	40.0%	4.9%	6.8%	0.1%

4 . Diplomatic Exchanges and Non-governmental Interfaces

Intention to visit each other's country

Q19. If you had the opportunity would you want to visit Japan? [Single Answer]

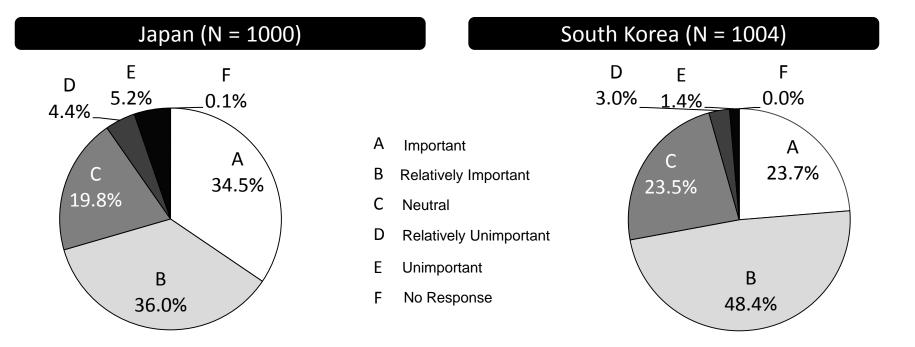


		Yes	No	Don't Know	No Response
Citizense	2014	41.6%	37.3%	21.1%	0.0%
Citizens	2013	47.7%	33.9%	18.4%	0.0%
Intellectuals	2014	67.0%	18.8%	13.1%	1.1%

		Yes	No	Don't Know	No Response
Citizona	2014	60.9%	30.9%	8.3%	0.0%
Citizens	2013	58.0%	29.5%	9.9%	2.7%

Importance of Non-governmental Interfaces

Q20. Do you consider personal exchanges (study abroad, academic and cultural exchanges, etc.) between Korea and Japan important for the development or improvement of Korea-Japan relations? [Single Answer]

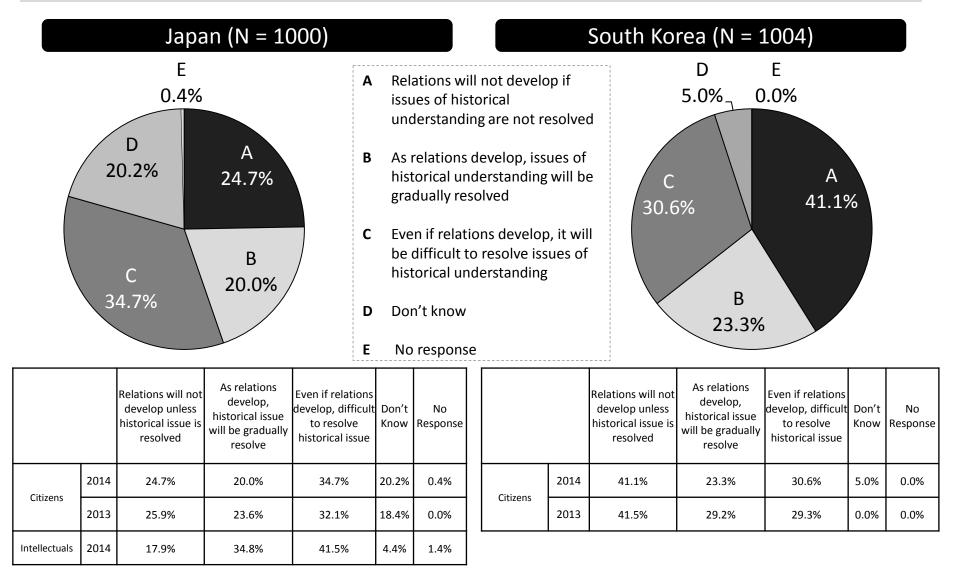


		Important	Relatively Important	Neutral	Relatively Unimportant	Unimportant	No Response
Citizons	2014	34.5%	36.0%	19.8%	4.4%	5.2%	0.1%
Citizens	2013	39.1%	35.6%	17.6%	4.8%	2.8%	0.1%
Intellectuals	2014	71.7%	17.4%	4.6%	1.9%	3.3%	1.1%

		Important	Relatively Important	Neutral	Relatively Unimportant	Unimportant	No Response
Citizens	2014	23.7%	48.4%	23.5%	3.0%	1.4%	0.0%
Ciuzens	2013	26.0%	49.2%	19.9%	3.9%	1.0%	0.0%

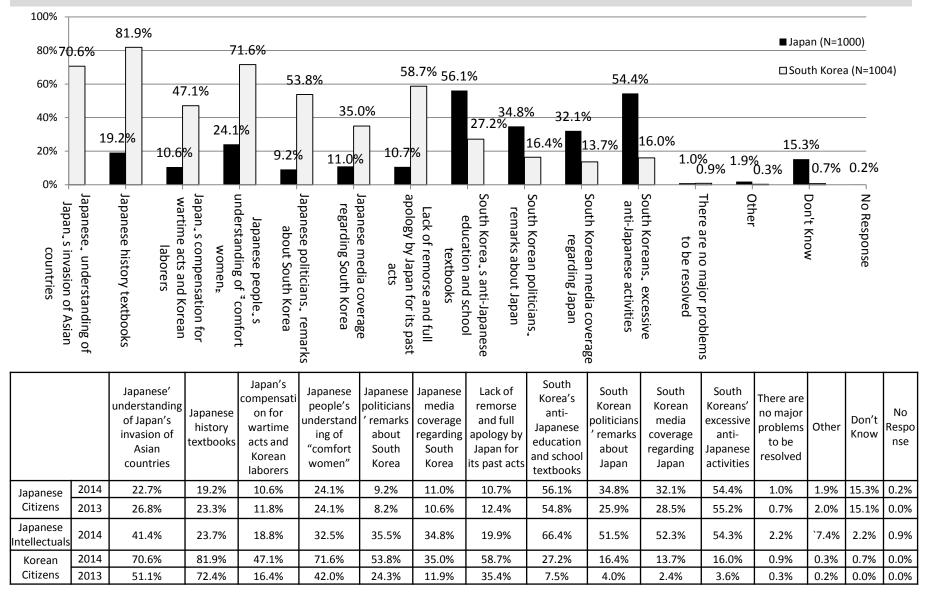
Historical Issues and Korea-Japan Relations

Q23. What is your opinion on Korea-Japan's Relations and Historical Issues? [Single Answer]



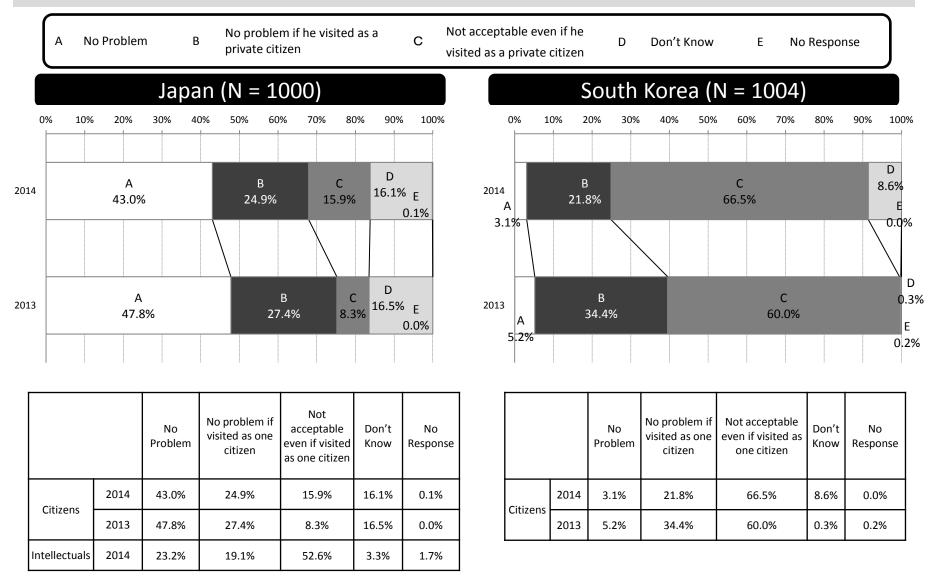
Challenges in Issues of Historical Understanding between Korea and Japan

Q22. Which historical issues do you think must be resolved to improve Korea-Japan's Relations? [Multiple Answer]



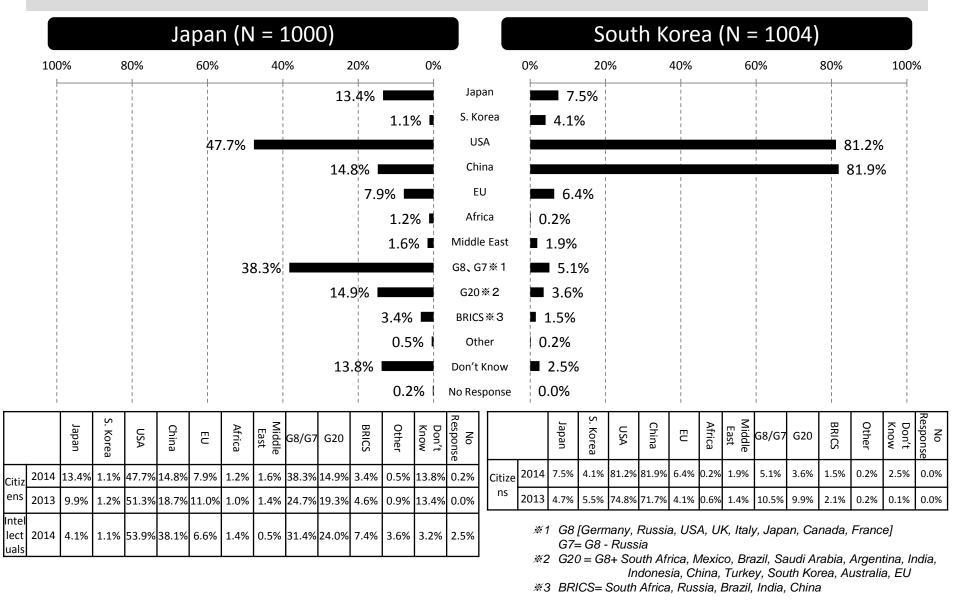
Japanese Prime Minister's Visit to Yasukuni Shrine

Q24. What is your opinion on Japanese Prime Minister's Visit to Yasukuni Shrine? [Single Answer]



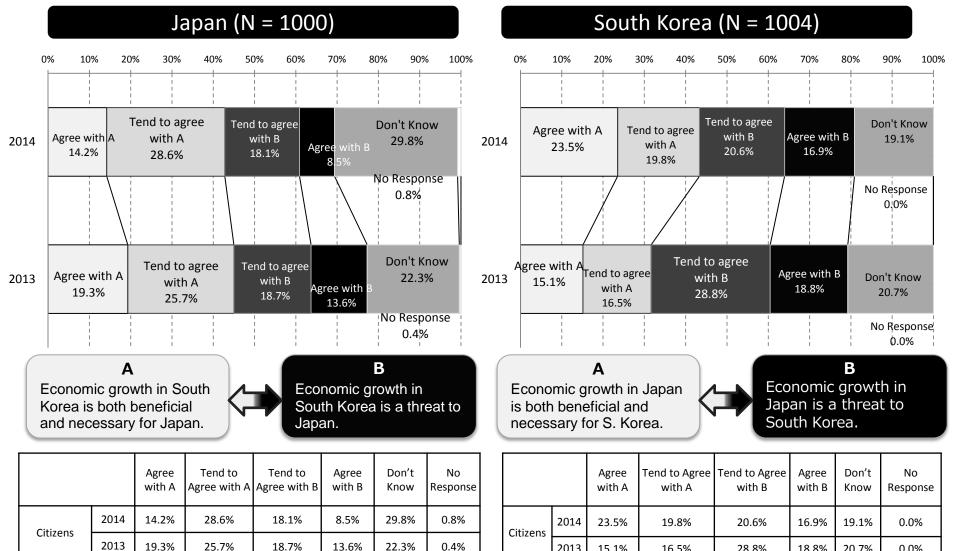
Countries and Areas that will Lead the World from now on

Q34. Please select up to two countries/areas you consider future leaders of global politics. [Up to 2 Answers]



Economic Relations between South Korea and Japan

Q32. Is your opinion on economic relations between South Korea and Japan closer to A or B? Please select one [Single Answer]



Copyright(c) 2014 The Genron NPO and East Asia Institute All Rights Reserved.

0.8%

2013

15.1%

16.5%

18.8%

28.8%

20.7%

0.0%

25.7%

44.2%

18.7%

6.8%

13.6%

5.2%

12.5%

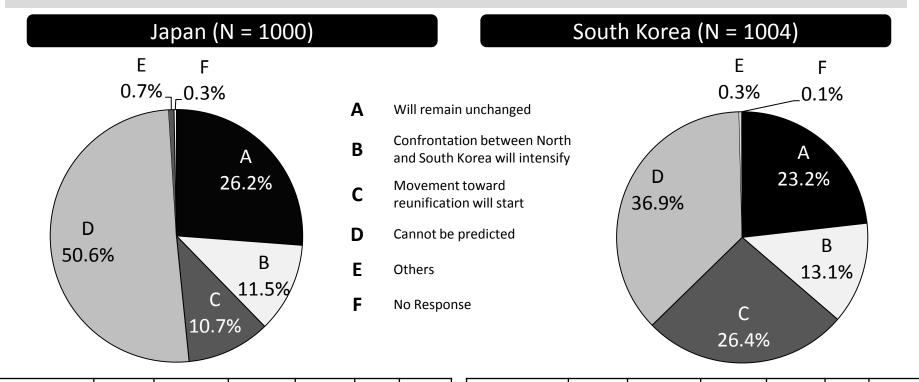
Intellectuals

2014

30.5%

The Korea Peninsula in 10 years

Q31. What do you predict the situation Korea Peninsula will be in 10 years? [Single Answer]

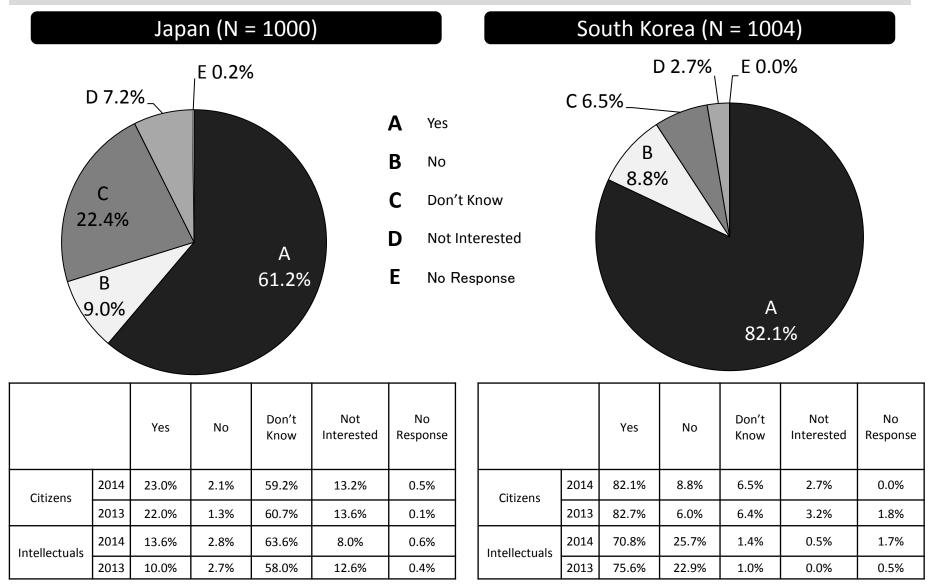


		Will remain unchanged	Confrontation between North and South Korea will intensify	Movement	Cannot be predicted	Others	No Response
Citizens	2014	26.2%	11.5%	10.7%	50.6%	0.7%	0.3%
Citizens	2013	20.7%	20.4%	11.0%	47.1%	0.5%	0.3%
Intellectuals	2014	26.5%	8.2%	30.3%	30.8%	3.0%	1.1%
	2013	17.2%	9.2%	31.3%	31.0%	5.0%	6.3%

		Will remain unchanged	North and	Movement toward reunification will start	Cannot be predicted	Others	No Response
Citizens	2014	23.2%	13.1%	26.4%	36.9%	0.3%	0.1%
Citizens	2013	21.7%	15.4%	22.9%	39.8%	0.1%	0.0%
Intellectuals	2014	25.2%	4.2%	50.9%	16.7%	1.4%	1.4%
	2013	21.9%	5.6%	52.9%	17.0%	2.0%	0.5%

Territorial Dispute Between Japan and South Korea

Q33. Is There a Territorial Dispute Between Japan and South Korea? [Single Answer]



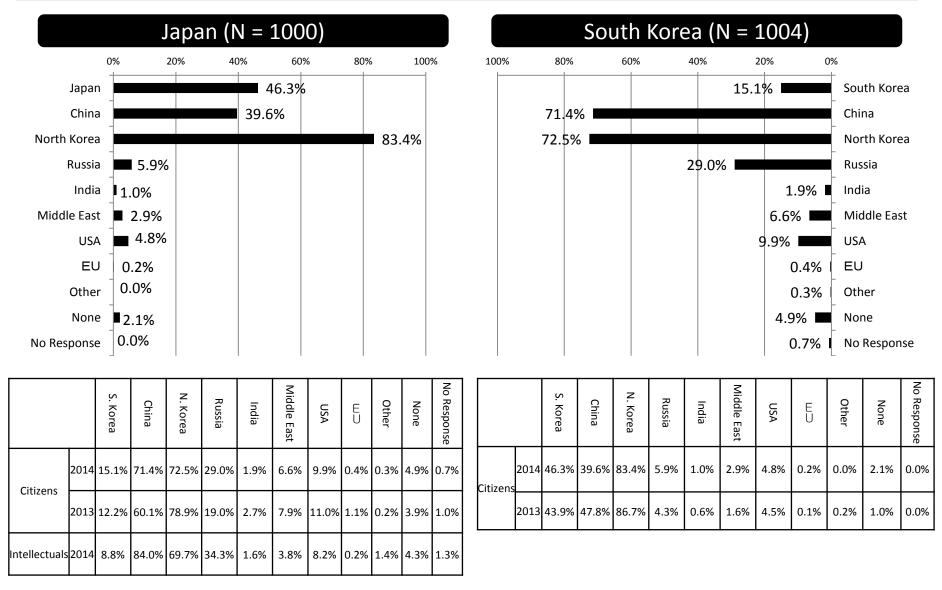
Solutions to Resolve the Territorial Dispute

Q33-a. (Respondents who answered (A) in Q33) How do you think this issue should be resolved? [Single Answer]

		Ja	pan (N	= 100	0)					South I	Korea	(N = 10)04)		
0%	40%	20%	09	%							0	9%	20%	40%	60%
		23.0%		negotiat	's position is ions are nee agree that a	ded to p	persuade S.	n	•	on is unfair ai tate to use fo			19.9%		
59.2%			2.1%	Should n	ot hesitate to territory		rce to get			e control sho ed to protect				35.3%	, b
9.2%					oute to Interi e to pursue s internation	olution		-		ution should keep confro			28	3.2%	
			2.0%		accept South ol in order to confronta	Korea' avoid f				cept Japan's ring territoria		- -	4.3%		
		13.29	% 	Don't Kn	w					Do	on't Know	2.3%			
	0.5%			No Respo	onse					No	Response	0.0%			
		S. Korea's position is unfair; diplomatic negotiations is necessary	hesitate to	Bring dispute to Internation al Court of Justice	Virtually accept South Korea's effective control	Don't Know	No Response			Japan's position is unfair; diplomatic negotiations are needed	Should not hesitate to use force	Bring dispute to Internation al Court of Justice	Virtually accept Japan's effective control	Don't Know	No Response
Citizens	2014	23.0%	2.1%	59.2%	2.0%	13.2%	0.5%	Citizens	2014	19.9%	35.3%	28.2%	14.3%	2.3%	0.0%
CREERIS	2013	22.0%	1.3%	60.7%	2.3%	13.6%	0.1%		2013	20.4%	37.7%	26.7%	15.1%	0.0%	0.1%
Intellectuals	2014	13.6%	2.8%	63.6%	11.4%	8.0%	0.6%	Intellectuals	2014	4.0%	56.7%	30.3%	7.3%	1.0%	0.7%
	2013	10.0%	2.7%	58.0%	16.4%	12.6%	0.4%		2013	4.4%	57.6%	31.6%	4.4%	0.3%	1.7%

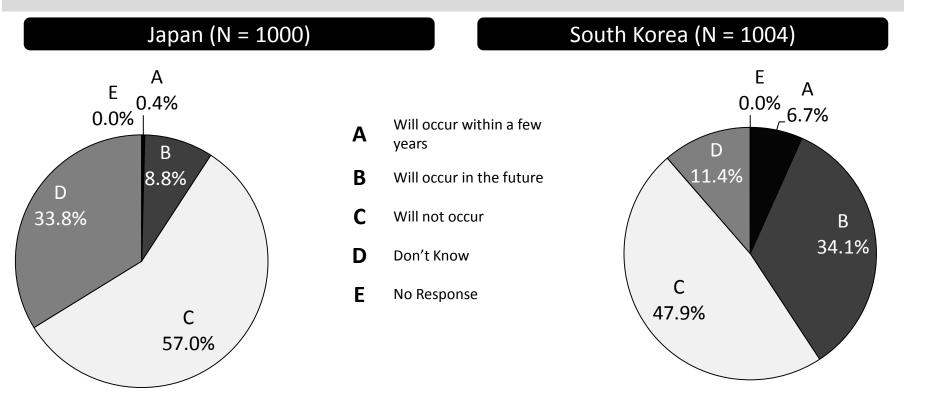
Countries/Areas Considered as Military Threats to Korea and Japan

Q35. Please identify up to two countries/areas you consider a military threat to Korea? [Japan: no limit; Korea: up to 2 answers]



Military Disputes between South Korea and Japan

Q36. Do you think a military dispute will occur between Korea and Japan? [Single Answer]



	W wit		Will occur in the future	Will not occur	Don't Know	No Response
Citizens	2014	0.4%	8.8%	57.0%	33.8%	0.0%
Intellectuals	2014	0.9%	7.0%	81.5%	9.3%	1.3%

			Will occur in the future			No Response
Citizens	2014	6.7%	34.1%	47.9%	11.4%	0.0%
Intellectuals	2014	9.7%	34.4%	50.5%	3.8%	1.7%

F 0.0%

А

7.3%

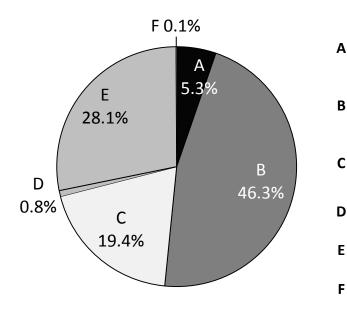
В

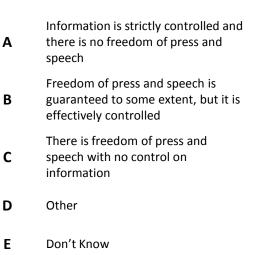
47.7%

Freedom of Speech and Press in Japan and South Korea

Q38. Is there freedom of speech and press in Japan/South Korea? [Single Answer]

Japan (N = 1000)



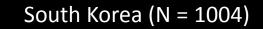


No Response

		Info is controlled and no freedom of press and speech in Japan	Some freedom of press and speech but controlled information in Japan	Freedom of press and speech and no control of information	Other	Don't Know	No Response
Citizens	2014	5.3%	46.3%	19.4%	0.8%	28.1%	0.1%
Citizens	2013	4.0%	45.1%	22.7%	0.3%	27.8%	0.1%
Intellectuals	2014	3.8%	44.1%	36.5%	5.8%	8.8%	0.9%

		Info is controlled and no freedom of press and speech in Japan	ntrolled freedom of and no press and edom of speech but ess and controlled eech in information		Other	Don't Know	No Response
Citizens	2014	7.3%	47.7%	22.2%	0.0%	22.8 %	0.0%
CITIZCIIS	2013	8.3%	43.4%	45.9%	1.1%	0.2%	1.1%

Copyright(c) 2014 The Genron NPO and East Asia Institute All Rights Reserved.



Ε

22.8%

С

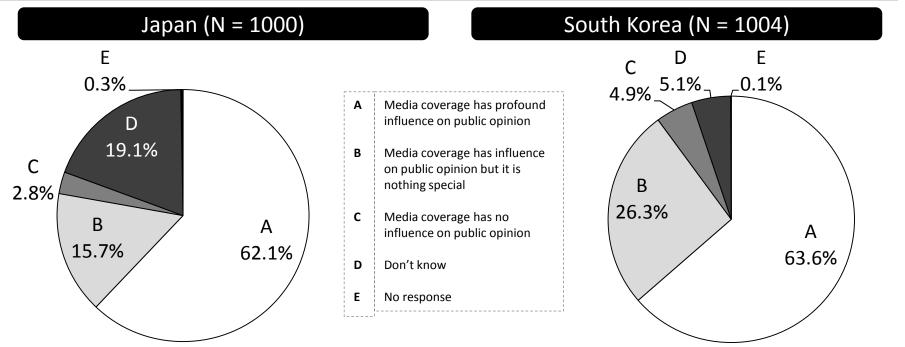
22.2%

D

0.0%

National Sentiment and Media Coverage

Q39. How influential do you think media coverage is on determining the national sentiment of Korea-Japan Relations? [Single Answer]

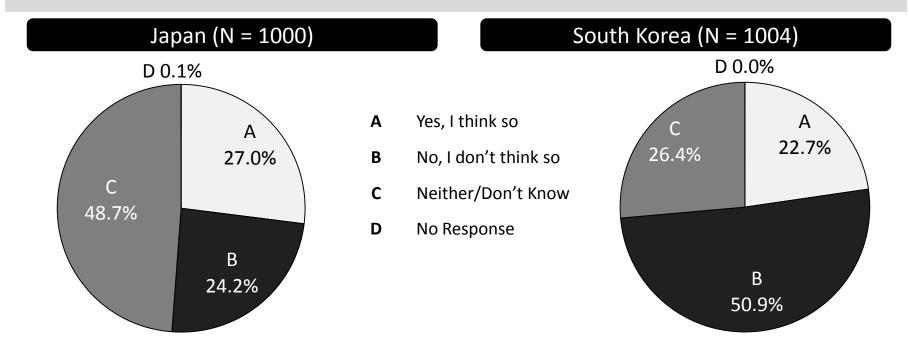


		Has profound influence	Has some influence	Has no influence	Don't Know	No Response			Has profound influence	Has some influence	Has no influence	Don't Know	No Response
Citizens	2014	62.1%	15.7%	2.8%	19.1%	0.3%	Citizens	2014	63.6%	26.3%	4.9%	5.1%	0.1%
Intellectuals	2014	83.3%	12.0%	0.9%	3.0%	0.8%	Intellectuals	2014	77.6%	19.3%	0.7%	0.0%	2.4%

8 . Views on Media Coverage and Public Opinion on the Internet

Objective and Impartial Media Coverage

Q40. Are the media coverage on Korea-Japan relations in Korea objective and impartial? [Single Answer]

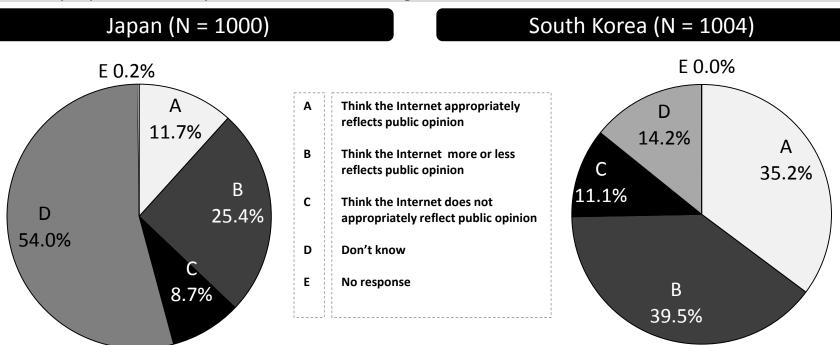


		Yes, I think so	No, I don't think so	Neither/Don't Know	No Response
Citizens	2014	27.0%	24.2%	48.7%	0.1%
Citizens	2013	31.3%	26.2%	42.5%	0.0%
	2014	18.6%	55.3%	25.3%	0.8%
Intellectuals	2013	17.6%	51.7%	24.3%	6.4%

		Yes, I think so	No, I don't think so	Neither/Don't Know	No Response
Citizens	2014	22.7%	50.9%	26.4%	0.0%
Citizens	2013	33.0%	41.6%	25.4%	0.0%
Intellectuals	2014 19.1%		63.2%	16.0%	1.7%
Intellectuals	2013	29.5%	56.5%	14.0%	0.0%

Public Opinions on the Internet

Q41. The internet shows significant Anti-Japan/Korea opinions. Do these opinions on the internet appropriately reflect peoples views in Japan and South Korea? [Single Answer]

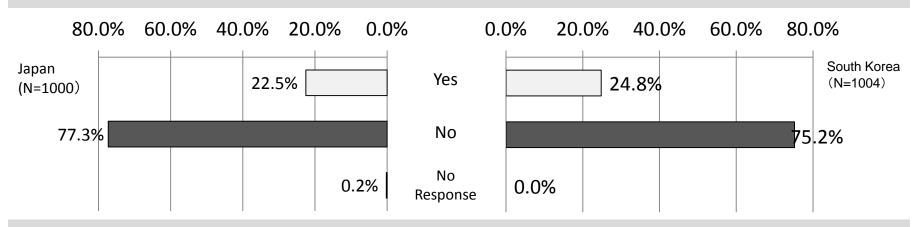


		Internet appropriately reflects public opinion		Internet does not appropriately reflect public opinion	Don't Know	No Response
Citizens	2014	11.7%	25.4%	8.7%	54.0%	0.2%
	2013	11.2%	30.6%	11.1%	46.9%	0.2%
Intellectuals	2014	12.3%	37.6%	37.9%	11.4%	0.8%

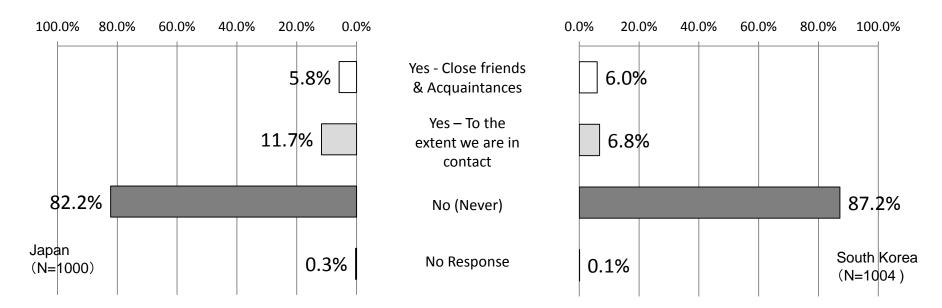
		Internet appropriately reflects public opinion	Internet more or less reflects public opinion		Don't Know	No Response
Citizens	2014	35.2%	39.5%	11.1%	14.2%	0.0%
	2013	39.5%	38.2%	7.2%	14.8%	0.2%

Degree of Direct Interaction between Japanese and South Koreans

Q1. Have you ever visited Japan? [Single Answer]



Q2. Do you have Acquaintances or Family in Japan?[Single Answer]



Interest in Information on One Another's Country and its Source of Information

Q4. What are the main sources you receive/obtain news on Korea-Japan Relations? [Max. 3 Answers]

